Purwell Primary School



Behaviour and Discipline and Restrictive Physical Intervention (RPI) Policy 2025

To be approved by Governing Body, for immediate implementation, on 13th January 2025

To be reviewed – Summer Term 2027

Respect for all

At Purwell Primary School, we believe that every person is equally important and that no one has the right to harass, insult or cause offence to any other person for any reason. At school, everyone has a part to play in the promotion of high standards of behaviour. We aim to create an environment in which pupils can learn and develop to their full potential. We encourage good behaviour through high expectations and mutual respect between pupils, and staff and pupils. We have adopted key elements of the Hertfordshire Steps therapeutic approach to behaviour management. This approach has an emphasis on consistency, on the teaching of internal discipline rather than imposing external discipline, and on care and control. It uses techniques to deescalate a situation before a crisis occurs and, when a crisis does occur, it adopts techniques to reduce the risk of harm. An important aim of Hertfordshire Steps is to provide opportunities to support and debrief both children and staff after a crisis, particularly if physical intervention has been required.

Teaching and learning staff were trained in using the *Steps: therapeutic approaches to behaviour management*, in January 2023, (next training, January 2024) The new staff joining the school will receive this training as soon as it is available to them. We have a member of staff who is an accredited Hertfordshire Steps tutor (Mr. Cano) and he delivers the initial training and refresher training to our staff.

These aims and principles reflect the behaviour principles:

Aims

- To be welcoming and inclusive.
- To create a firm and consistent approach throughout the school.
- To maintain, encourage and promote positive behaviour, self-discipline and respect.
- To encourage independence and personal confidence.
- To uphold our school values as a community who respects an individual's rights
- To encourage consideration for others in the community by promoting respect, courtesy, tolerance, teamwork, trust and honesty.
- To support the development of self-esteem and self-respect by distinguishing between a pupil and that pupil's behaviour.
- To develop pride in the school, in work, in effort as well as achievement.

Promoting positive behaviour

All learners, parents, staff and visitors who come into school have responsibility for promoting positive behaviour by demonstrating clear values and principles through;

- Teaching right from wrong, honesty and respect for others.
- Encouraging internal discipline, self-management of behaviour and a sense of responsibility for positive behaviour.
- Praising positive behaviour. Using positive phrasing and reminding.
- Providing pupils with positive experiences that will create positive feelings and therefore positive behaviour.
- Being good role models through patterning and copying.
- Using scripts, repetition and structure.
- Using consistent, clear and agreed boundaries.
- Comfort and forgiveness.

Rights and responsibilities

Children learn how they can make the classroom and school a safe and fair learning community for all, and that it is unacceptable for other people to make it unsafe or unfair. They have a responsibility to ensure the learning of others.

The curriculum and learning

We need to teach behaviour as we teach other areas of the curriculum through modelling of and praise for good practice. Pupils are taught about their feelings and emotions during everyday teaching opportunities and PSHE lessons that include Anti-Bullying topics. A calm, engaging, well-ordered learning environment with opportunity to grow within a positive structure is conducive to positive behaviour as it is to positive learning. All children should be treated sensitively; criticism should never damage self-esteem, belittle or humiliate, but focus on the behaviour rather than the individual child.

Expectations

At the start of the year each class works together to generate their own class rules. To ensure that expectations of behaviour are clear, are displayed, shared and adhered to by all. Some suggestions would be;

- Do be kind and helpful Don't hurt people's feelings.
- Do be gentle Don't hurt anyone.
- Do listen Don't interrupt.
- Do work hard Don't waste your or other people's time.
- Do be honest Don't cover up the truth.
- Do look after property Don't waste or damage things.

A distinction has to be made between developmental behaviour and persistently unacceptable, difficult, provocative and inappropriate behaviour. Some children, including those with SEN who have specific needs that impact on their behaviour, may find it continually difficult to follow the school's expectations and class rules. Individual strategies will therefore need to be implemented to support them. This may include the use of clear targets (Individual Targets- see SEND policy) with specific rewards, alternative rewards or consequences and the use of outside agencies, (Hitchin Behaviour Support Team, Educational Psychologist etc.)

Encouraging positive behaviours

The school provides a number of opportunities to encourage pupils to display more positive behaviours in school. These could take the form of promoting extra responsibilities, such as helping at lunchtime in the canteen, or volunteering to care for our outside environment, by collecting litter. Pupils are given responsibilities to ensure that classrooms are kept tidy, so that we can have pride in the places we learn.

We use Showcase Assembly and Twitter to celebrate the achievements of pupils more widely, which can include those outside school. This includes valuing the effort that pupils have given and praising the progress they have made, as well as the successes. Pupils who role model these behaviours regularly are offered the opportunity to represent the school in competitions and events outside school. Some are awarded captaincies in matches and many older pupils become Sports Ambassadors for Sports Day.

Praise, reward and celebration

Learners should develop the understanding that their positive behaviour can be rewarding in itself and can also bring about positive experiences and feelings in others.

When they are engaged and learning we need to 'catch the children getting it right' through specific praise. This can be done by;

- Praise from adults and peers.
- Stickers for themselves (EYFS and KS1) or their jumpers work or sticker chart.
- Sharing in Showcase assembly.
- Showing good work to other classes, teachers or Headteacher.
- Good work and achievements being displayed all around the school and in class
- School Values certificates, given in Friday assembly.
- Weekly SAM trophy presented to class with best weekly attendance.

Consequences

When positive behaviour is not being demonstrated, we believe it is key to begin to understand the underlying causes of the behaviour that have led up to that behaviour choice. Behaviour management and responses need to be personalised and designed to meet the very specific needs of each individual child, their age and any special circumstances that affect the pupil. To enable change, we need to understand the child's behaviour, not just suppress it.

Where behaviour does not meet our expectations, it is important that consequences are applied in a consistent manner across the school. Educational consequences support a child to build their internal discipline and to regulate their future behaviours. Staff follow a consistent, graduated approach, which is both appropriate and proportional. See appendix 1a.

Roots and Fruits

The Hertfordshire Steps 'Roots and Fruits' (appendix 2) exercise supports staff in identifying the underlying influences on behaviour. This exercise helps adults to list a child's positive and negative experiences in life that may have led to their negative feelings and behaviour.

When a child is not demonstrating positive behaviour, staff will;

- 1. Praise positive behaviour from other learners. Staff will give their attention and praise to those who are demonstrating positive behaviour.
- 2. Review what is causing this learner to behave in this way, put actions in place and differentiate to lessen this pupil's anxiety or anger.
- 3. Give a positive reminder of the expectations/ class rules that need to be adhered to.
- 4. Give a verbal warning that includes a reminder of consequences.
- 5. Time away at a different table may be needed.
- 6. Time away in a quiet and free of distraction place where a child can go to work or relax and reduce the level of social and sensory demands. This can be in the classroom or elsewhere in school.
- 7. Time should be spent in the classroom reflecting on the behaviour before having a discussion with the teacher considering any roots to the behaviour and reminders of positive behaviour choices. It may be appropriate for the child to complete a think sheet (see appendix) for educational consequences at this time.
- 8. After the event, when the child is calm and has returned to the Zones of Regulation Green Zone, they should be supported to reflect on the behaviour.

Some behaviours exhibited can be more challenging. We use the Hertfordshire Steps

response to harmful behaviour: cool down, repair, reflect and restore. Adults' responses to these behaviours will aim to de-escalate the behaviour and may include:

- Positive phrasing, e.g.: "Come and sit next to me for the story". "Stand next to me Peter. Stand next to me. Stand next to me Peter. Well done Peter you are standing next to me."
- Repetitive limited choice, e.g.: "We are going to talk now John. We can talk at
 the table or in the library, John. At the table or in the library". "Are you going to
 sit alone or with the group?" "Are you starting your work with the words or a
 picture?" "Would you like to sit on the chair or bean bag?"
- De-escalation script, e.g.: "(Child's name). I can see something has, I am here to help, talk and I will listen, come with me and......" (appendix 1c)
- Disempowering the behaviour, e.g.: "You can listen to the story from there."
- Protective consequences: Limited access to areas, escorted in social situations, differentiated teaching space.
- Educational consequences: Completing tasks, rehearsing (e.g.: how to walk), research (why an action is dangerous), assisting with repairs.

Physical Contact

There may be situations where physical contact with a child is used. These may include; To comfort a student in distress, appropriate to their age and understanding.

- To support a child with their physical care (toileting, self-care, changing clothes).
- To gently direct a person.
- For activity reasons (drama, physical games).
- To avert danger to the student, other persons or significant damage to property.

Behaviour plans

Learners who may need a behaviour plan (appendix 3) are those whose needs are exceptional and the usual everyday strategies are insufficient. This will include learners who may require some specific intervention to maintain their own and others' safety and to ensure learning takes place for all. A plan will:

- , put in place risk reduction measures and differentiated measures that will lower the learners' anxiety and enable the learner to show positive behaviours at school.
- Give clear de-escalation strategies and script that all adults can follow when speaking to the learner to lessen difficult and dangerous behaviours.

Reflect, repair and restore

Once the child is calm, relaxed and reflective, the experience can be re-visited with an adult.

The adult will re-visit the experience by re-telling and exploring the incident with a changed set of feelings. (See reflection form, appendix 1b)

Restrictive Physical Intervention

NB - Where minimum force is stated, below, it is advised that members of staff should use their judgement as to the appropriate, and proportionate, level of force required in the situation.

Members of school staff are legally authorised, by the Headteacher, to control, or restrain, pupils in circumstances that meet the following criteria:

To prevent a pupil from committing a criminal offence (this applies even if they
are below the age of criminal responsibility).

- To prevent a pupil from injuring self or others.
- To prevent, or stop, a pupil from causing serious damage to property (including their own property).

In the above situations, the following are guidelines:

- Use your voice first; verbal instructions should be given before and during any physical intervention
- Use force only when necessary to resolve the incident this should be the minimum force necessary, lasting for the shortest practicable time.
- The purpose should be restraint and the reduction of risk.
- Parents will be kept informed as soon possible after a restraint has taken place.
- If there is an incident, it is recorded in the Restraint Log and kept in the child's records.

The role of the Headteacher

It is the responsibility of the Headteacher, under the government guidelines, to implement the school behaviour policy consistently throughout the school, and to report to governors, when requested, on the effectiveness of the policy. It is also the responsibility of the Headteacher to ensure the health, safety and welfare of all children in the school.

The role of parents

The parents are informed about the expectations of the school through Parent consultations and through various documents: Home-School Expectations, Prospectus, Newsletters, Parent Questionnaire, and we expect parents to read these and support them. The Behaviour and Discipline Policy is also available on the website.

We encourage parents to support their child's learning, and to co-operate with the school, as set out in the home–school expectations. We aim to build a supportive dialogue between the home and the school, and we inform parents, immediately, if we have concerns about their child's welfare or behaviour.

If the school has to use reasonable sanctions to punish a child, parents should support the actions of the school. If parents have any concern about the way that their child has been treated, they should initially contact the school office. If the concern remains, they should contact the school governors. If these discussions cannot resolve the problem, a formal grievance or appeal process can be implemented.

The role of governors

The Headteacher has the day-to-day authority to implement the school's Behaviour and Discipline Policy, and the role of the governors is to support the Headteacher in doing this.

Fixed-term and permanent exclusions

Only the Headteacher (or the Acting Headteacher) has the power to exclude a pupil from school. The Headteacher may exclude a pupil for one or more fixed periods, (up to a maximum of 45 school days in a single academic year). The Headteacher may also exclude a pupil permanently. It is also possible for the Headteacher to convert a fixed-term exclusion into a permanent exclusion, if the circumstances warrant this.

If the Headteacher excludes a pupil, they inform the LA and the Governing Body about any permanent exclusion or fixed terms above 5 days in a term. They also inform the parents immediately, giving reasons for the exclusion. At the same time, the Headteacher makes it clear to the parents that they can, if they wish, appeal against

the decision to the Governing Body. The school informs the parents how to make any such appeal.

The Governing Body will form a Discipline Committee, if required, which is made up of between three and five members. This committee considers any exclusion appeals on behalf of the governors.

When an appeals panel meets to consider an exclusion, it considers the circumstances in which the pupil was excluded, considers any representation by parents and the LA, and considers whether the pupil should be reinstated.

Monitoring

The Headteacher and staff monitor the effectiveness of this policy on a regular basis. A report is made to the Governing Body on the effectiveness of the policy and, if necessary, makes recommendations for further improvements.

The Headteacher keeps a record of any pupil who is suspended for a fixed-term, or who is permanently excluded.


It is the responsibility of the Governing Body to monitor the rate of suspensions and exclusions, and to ensure that the school policy is administered fairly and consistently.

Level one behaviours are supported within class by support and teaching staff. Single in physical others poking Low level 2 Level two behaviours are shared with senior leaders and/or parents. Talking Ta	g out of turn k e.g. fiddling seat without sision incident minor al aggravation of e.g. prodding, vel playground e non-physical	Praising peers who are demonstrating the desired behaviour Model expected behaviours Private reminders Check-ins Limited Choice Class teacher to oversee, (move to be nearer the teacher) Three strikes accumulated over the course of the morning or afternoon (note: slate cleared at lunchtime) results in time with teacher, to carry out verbal reflection script – on staff lanyards. This might be during breaktime, or, kept back at the end of the school day, if appropriate.	Stop! (name the behaviour) Tell them how that behaviour is impacting on others. You need to (name the desired behaviour phrased in positive terms) Show me you can (name the desired behaviour phrased in positive terms) How are you feeling now? You can work here, or over there. Do you need to sit on your own? I may have to speak with your parent about this behaviour. What would they say?
behaviours are supported within class by support and teaching staff. Single iphysical others poking Low led dispute Level 2 Level two behaviours are shared with senior leaders and/or parents. Talking Tolking Single iphysical others poking Low led dispute Throwing books are shared with senior leaders and/or parents. Persist	g out of turn k e.g. fiddling seat without sision incident minor al aggravation of e.g. prodding, vel playground e non-physical	demonstrating the desired behaviour Model expected behaviours Private reminders Check-ins Limited Choice Class teacher to oversee, (move to be nearer the teacher) Three strikes accumulated over the course of the morning or afternoon (note: slate cleared at lunchtime) results in time with teacher, to carry out verbal reflection script – on staff lanyards. This might be during breaktime, or, kept back at the end of the	You need to (name the desired behaviour phrased in positive terms) Show me you can (name the desired behaviour phrased in positive terms) How are you feeling now? You can work here, or over there. Do you need to sit on your own? I may have to speak with your parent about this
within class by support and teaching staff. Single in physical others poking Low led dispute dispute to behaviours are shared with senior leaders and/or parents. Off tas boff tas by support and teaching staff. Single in physical others poking Low led dispute dispute to behaviours are shared with senior leaders and/or parents. Physical off tas by support and teaching staff.	seat without ssion incident minor al aggravation of e.g. prodding, vel playground e non-physical	Private reminders Check-ins Limited Choice Class teacher to oversee, (move to be nearer the teacher) Three strikes accumulated over the course of the morning or afternoon (note: slate cleared at lunchtime) results in time with teacher, to carry out verbal reflection script – on staff lanyards. This might be during breaktime, or, kept back at the end of the	phrased in positive terms) How are you feeling now? You can work here, or over there. Do you need to sit on your own? I may have to speak with your parent about this
staff. permis Single iphysication others poking Low led dispute Level 2 Spoilin Throw behaviours are shared with senior leaders and/or parents. Physical	incident minor al aggravation of e.g. prodding, vel playground e non-physical	Check-ins Limited Choice Class teacher to oversee, (move to be nearer the teacher) Three strikes accumulated over the course of the morning or afternoon (note: slate cleared at lunchtime) results in time with teacher, to carry out verbal reflection script – on staff lanyards. This might be during breaktime, or, kept back at the end of the	You can work here, or over there. Do you need to sit on your own? I may have to speak with your parent about this
Level 2 Spoilin Level 1 Spoilin Level two behaviours are shared with senior leaders and/or parents. Physical others others poking Low let dispute Throw books Throw books Throw books Throw books Persist Physical	al aggravation of e.g. prodding, vel playground e non-physical	Class teacher to oversee, (move to be nearer the teacher) Three strikes accumulated over the course of the morning or afternoon (note: slate cleared at lunchtime) results in time with teacher, to carry out verbal reflection script – on staff lanyards. This might be during breaktime, or, kept back at the end of the	Do you need to sit on your own? I may have to speak with your parent about this
Level 2 Spoilin Level two behaviours are shared with senior leaders and/or parents. Physical	e.g. prodding, vel playground e non-physical	(move to be nearer the teacher) Three strikes accumulated over the course of the morning or afternoon (note: slate cleared at lunchtime) results in time with teacher, to carry out verbal reflection script – on staff lanyards. This might be during breaktime, or, kept back at the end of the	I may have to speak with your parent about this
Level 2 Spoilin Level two behaviours are shared with senior leaders and/or parents. Physical	e non-physical	teacher) Three strikes accumulated over the course of the morning or afternoon (note: slate cleared at lunchtime) results in time with teacher, to carry out verbal reflection script – on staff lanyards. This might be during breaktime, or, kept back at the end of the	
Level 2 Spoilin Level two behaviours are shared with senior leaders and/or parents. Physical		over the course of the morning or afternoon (note: slate cleared at lunchtime) results in time with teacher, to carry out verbal reflection script – on staff lanyards. This might be during breaktime, or, kept back at the end of the	
Level two behaviours are shared with senior leaders and/or parents. Level two books books are shared with senior leaders. Physical Physi	g others' work		
behaviours are shared with senior leaders and/or parents. books Disresp toward toward Persist	g others' work ing things e.g.	Three strikes accumulated am/pm, as above, this time resulting in completion of	You need to reflect on your behaviour. You will be given time to do this, name (where and when). Use reflection form.
leaders toward and/or parents. Persist	pectful language	reflection form*, by child, with adult. See appendix 1b, in	You will be completing this at (name it, e.g. break/after school).
parents. Persist Physica	ds others	Behaviour Policy.	I will be speaking to your parent after school
	ent work refusal	Verbal reporting to parent from class teacher at the	today about this behaviour Do it!
dispute	al playground e fighting.	end of the day Incident reported to Mr	I will be speaking to Mr Cano about this behaviourDo it!
Persist disrupt	ent low-level tive	Cano.	Let's explore why your behaviour can be dangerous and/or upsetting. Educational
behavi		Educational consequence put in place.	research.
	al or emotional towards others	Complete roots and fruits and anxiety mapping (to be completed by a SW trained TA)	
Level 3 Racist/	'Sexist/Homophobic ge	Use of de-escalation techniques	Protective behaviours/pastoral interventions
Level three behaviours are acted Bullyin		Pastoral support	Regular/daily reporting to parents. Regular reporting to SLT, and SENCO if necessary.
upon by Persist senior leaders Childre		Incident recorded on	

shared with		or VIR (violent incident	Let's explore why your behaviour can be
parent	Refusal to follow	record)	dangerous and/or upsetting. Educational
involvement.	instructions to		research.
	keep themselves or	Reflection form and	
	others safe	restorative conversations	'To keep others safe you will need '(name it,
		may include use of risk	e.g. a lunchtime suspension/ Fixed term
	Damage to property	reduction plans.	suspension
	Peer-on-peer sexualised	Senior leader/DSL	Consider parttime timetable
	abuse	involvement	
			Consider longer exclusion time.
	Violence towards children	Parents contacted	
	and staff with intent to		
	cause harm	Involvement of external	
	Possession of dangerous	agencies, where appropriate	
	items or		
	substances brought into		
	school		

APPENDIX 1b

Reflection Time



Child's name

<u>Date</u>

Verbal reflection script

- 1) What happened?
- 2) How do you feel? (Refer to Zones cards)
- 3) Who else was involved and what do you think they were thinking or feeling?
- 4) How can you help to put this right?

Alternative questions to use as appropriate

Who has been affected and how?

How can we make things better for you/ them?

What would you like to happen next?

What have we learnt so we can avoid similar

incidents in the future?

APPENDIX 1c

De-escalation script is displayed in all classroom and corridors for staff to follow;

- 1. Child's name
- 2. I can see something has
 - 3. I am here to help
 - 4. Talk and I will listen
- 5. Come with me and......

Guidance on using the de-escalation script:

APPENDIX 2

Roots and Fruits

Roots and Fruits

Unprepared change of school routine i.e

Name		
Supporting Staff:		-
Date		-
Review Date		
nti-social / difficult / dangerous	Pro- social behaviours	_
ehaviours		
 Throwing objects Running away Calling out Swearing No effort in class Fighting on the play ground 	 Holding open doors for adults Engages in 1-1 with Mrs Sullivan Walking inside the school building Sharing equipment in class Discussions related to his fishing hobby 	
 Helpless Anxious Blamed Shamed Worried Bored Irrelevant Rejected Uninspired Hungry 	Pro-social / positive feelings	
 Permanent exclusion (2nd Primary school) Failure SEND Inconsistent boundaries (family) Parents recently divorced FSM Friendship rejection 	 Valued Involved Inspired Safe Fed and well Supported Needed 	

Anti-social / negative Experiences

Pro-social / positive experiences

- Specific praise
- Differentiation in class
- Recognition (5 praise to 1 reprimand/reminder)
- Responsibility
- Consistent boundaries/responses from adults
- Visual timetable
- Structured play at playtime and lunch with MSA's
- Social story work
- 1-1 work with Mrs Sullivan

Roots and Fruits

Name	
Supporting Staff:	

Date	
Review Date	
Anti-social / difficult / dangerous Behaviours	Pro- social behaviours
DE	EFAULT
Anti-social / negative feelings	Pro-social / positive feelings

Anti-social / negative Experiences	Pro-social / positive experiences		

APPENDIX 3 Individual Risk Management Plan EXAMPLES

Individual Risk Management Plan 1 EXAMPLE

Name: Joe Bloggs		DOB: Year 4	Date	Review Date
	Risk re		and differentiat	ed measures (to respond to
	trigger	s)		

Photo

Feeling Hungry, Joe often arrives in school having had no breakfast

Entering the class through reception as opposed to their classroom door – (due to school lateness policy)

<u>Friendships breakdown</u>, Joe needs to feel a sense of fairness when playing/completing a joint activity with peers –

<u>Change of routine</u>, Joe struggles to manage his anxiety if the school routine changes without prior warning -

<u>Starting work/differentiation</u> – Joe feels he will struggle or be unable to complete tasks

Pro social / positive behaviour
Working independently (5 Minutes) – Joe
will work for 5 minutes without seeking
support from his class team. Joe will need
support to start the task to be confident
enough to work independently.

Strategies to respond

Sharing equipment in class – Joe shares his and class equipment,

<u>Walking inside the school building</u> – Joe will be observed walking inside the school building without prompting.

Holding a door open for an adult/peer – Joe holds a door open for staff of peers rather than rushing through or ahead of them

Anxiety / DIFFICULT behaviours

Running inside the building – Joe is observed running inside the school building.

Refusing to start a task – Joe refuses to pick up his pen/pencil and closes his book or turns the worksheet over

<u>Calling out</u> – Joe will call out when he knows the answer, this is sometimes conscious but at other times subconscious

Strategies to respond

Swearing at peers on the playground due to game/friendship breakdown - Joe will escalate very quickly and begin to swear at peers or run onto the field Crisis / DANGEROUS behaviours Strategies to respond Throwing Chairs – Joe will throw his chair across the room, targeting adults or peers Running away - Joe manages to leave the building (Joe is at risk of a road traffic accident) on the roads immediately surrounding the school. Repeatedly punching peers on the playground - Joe will target and hit out at peers, often pinning other pupils to the ground whilst he repeatedly punches them

Individual Risk Management Plan 2 EXAMPLE

Name Sam Brown DOB 2/2/ 1998 Date xx Review Date xx+ 2 weeks
--

	Risk reduction measures and differentiated measures (to respond to triggers)
Photo	Sam will be become possessive of 1:1 worker One –to- one staff using Red Badge system (the staff member who is working with Sam wears a red badge to identify themselves, staff are to reinforce to Sam that this is the person he is working with and who will

attend to his needs (SCRIPT -is wearing the red badge,.....will help you),

The designated 3 staff will be rotated at least every 45 mins

Busy, noisy environment

Sam does not eat lunch in the communal dining area, he has his lunch at the breakfast bar in the kitchen with 1 member of staff.

Staff should leave the room before having a conversation with other staff members

Child PJ should be guided from the breakout room when making screeching noises.. Sam should not be in the same room as Child PJ if PJ has raised anxiety as PJ will scream

Sam can become over stimulated when he has an audience. Sam works in the breakout room with his 1:1 and no more than 1 other child.

Sam can have short breaks of up to 15 mins in the communal areas.

Boredom - Sam has a short attention span and finds it difficult to remain focused on one activity for more than 20 minutes. There must be at least 4 activities prepared for Sam before he arrives at 9-30, two must be computer based Sam must be offered the chance to change between these activities every 10 mins, (SCRIPT Sam do you want to change activity" If he chooses to keep the activity we repeat the offer every 5 mins. Sam can choose any activity and does not have to do them in any rotation. Sam can choose to remain on a chosen activity for as long as he chooses.

Being asked to wait – Sam becomes very inpatient if he does not have requests for drinks, snacks met immediately.

As soon as Sam asks for food or drink staff are to immediately move away, if he requests the low calorie foods or drinks on his list use either the SCRIPT "Sam I will go get it now" and go straight to collect the food from the kitchen, or if the request is not on his food list staff should use the script "Sam we don't have any............ but I will get you............ instead. (picking any item from his list)

Not being able to do something he wants to do.

As soon as Sam ask to change what he is doing immediately move away and use the SCRIPT "Sam do you want to change activity" If he chooses to keep the activity we repeat the offer every 5 mins. Sam can choose any activity and does not have to do them in any rotation.

Sam can choose to remain on a chosen activity for as long as he chooses. If he requests an activity not on his rotation SCRIPT "Sam that's not next but we can do....." instead. (choosing an activity from his rotation)

Pro social / positive behaviour	Strategies to respond	
Sam engages in the activity with another child within the breakout room	Join in the activity with the 2 children, take part rather than supervise, Reinforce with SCRIPT, 'Sam we are all doing this together, I am happy we are doing this together.' Reinforce with script every 10 mins as long as the	

engagement and co-operation continues. Remember to still offer a rotation as above. Sam walking with his support staff while in the building Use the script "Sam is walking, I like it when Sam is walking it makes me happy, thank you for walking Sam" Give Sam a commentary as you walk 'Sam that is Debbie's office, that is the notice board where our photos go, etc.' Sam smiling and keeping his hands below shoulder height when an activity is Place a hand on Sam's shoulder and user the suggested or when participating. script "we are all enjoying(state the activity) Sam is being very safe, I am very happy that we are having fun and Sam is safe" Repeat every 5 mins. **Anxiety / DIFFICULT behaviours** Strategies to respond Sam attempting to fist bump. Sam does this Distract Sam by asking him questions about at home and it regularly escalates to his trains or buses, music or food from his list. punching. As soon as this starts hum or sing a tune (any Sam uses repetitive swear words tune) if he continues Immediately remove vourself from the activity to another part of the room use SCRIPT. "When Sam says (repeat word to Sam) I don't want to be near Sam. If Sam stops wait 1 minute and then return to the activity with no further comment. If this is not successful dial Sam's mum and hand the phone to Sam's using the SCRIPT 'Mum is on the phone, talk to mum' If this is not successful staff should withdraw Sam is spitting on the carpet from the breakout room with any other child who is working with Sam. If Sam stops wait 1 minute and then return to the activity with no further comment. This is an empowering behaviour at home. Completely ignore Sam spitting turn away Sam unzips his trousers and is weeing on immediately and walk away. As soon as Sam the floor stops spitting return him to his planned rotation activities a second member of staff should clear up and disinfect without any comment or reference to the spit or the spitting. Sam moves to the door and is banging his This is an empowering behaviour at home. head against the glass Completely ignore Sam turn away immediately and walk away. As soon as Sam stops weeing return him to his planned rotation activities a second member of staff should clear up and disinfect without any comment or reference to the wee or the weeing. Sam will grab clothing and pull it. Do not over react the glass is reinforced and the banging is because he gains comfort from the sound. Staff are to use the script 'Sam, sit

on the comfy green bean bag to relax, Sam go now' Use open mitten guide to reinforce when necessary.

Fix and stabilise as shown in Steps, Remain neutral in tone, use the script 'Sam open your hand' as soon as Sam opens his hand. Walk away and say nothing. Do not return to Sam or communicate with Sam for 1 min, then reengage without mentioning the grab.

Crisis / DANGEROUS behaviours

Strategies to respond

Sam kicking punching or grabbing customers.

2 member of staff to support Sam using Elbow tuck figure 4 (from Steps) if Sam resists this should become a restraint which must be recorded. As soon as Sam is independently safe direct him back to the breakout room and offer a rotation activity. SCRIPT 'Sam is not Safe, we need to hold Sam until Sam is safe'

Sam is stroking the breasts of another child or grabbing genitals of other children this will often be accompanied by descriptive sexual suggestions.

2 member of staff to support Sam using Elbow tuck figure 4 (from Steps) if Sam resists this should become a restraint which must be recorded. As soon as Sam is independently safe direct him back to the breakout room and offer a rotation activity. SCRIPT "Sam is not Safe, we need to hold Sam until Sam is safe"

Sam manages to leave the building (Sam is at risk of a RTA on the roads immediately surrounding the home.

Staff should notify reception. Reception should ensure at least 1 other Staff member immediately goes to help. Staff should follow Sam and as soon as possible use figure 4 to contain Sam. Once contained staff should stay where they are until assistance arrives once Sam is safely contained by staff the home should be notified to send a vehicle to collect Sam. Staff should not attempt to walk Sam in a restraint any distance a vehicle should be used. Usually Sam will happily get into a vehicle once it is in his sight with the door open.

Staff have lost contact with Sam in the community

Staff should look for Sam. After 5 mins of Sam being out of contact, staff should inform reception at the home and the police should be called. (the police have an agreed protocol for when Sam is missing) once the police are informed all available staff should attempt to locate Sam. Once Sam is located use the quidance above.

Sam is alleging violence from staff.

Sam is to be told SCRIPT we take your concerns very seriously, Sam should be immediately taken to the waiting area outside the office where he should wait until the senior on duty Is available. A full statement should be taken by the senior on duty (using the protocol and adaptive communication plan) Sam's

mother should be asked to come in and support him through this process. If Sam's mother is not contactable there should be two statements taken one immediately so Sam can return to his activities and a second as soon as Sam's mother is available. Staff should work 2:1 following an allegation of violence until the senior on duty gives permission to return to the standard plan.

Post incident recovery and debrief measures

ALL CRISIS (DANGEROUS) BEHAVIOUR MUST BE DE-BRIEFED USING SAMS ADAPTIVE COMUNICATION PLAN BEFORE HE RETURNS HOME TO HIS MOTHERS HOUSE. IF THIS IS NOT POSSIBLE BEFORE THE TAXI ARRIVES SAM SHOULD REMAIN AND MRS BROWN SHOULD BE INFORMED TO COLLECT HIM AT A LATER AGREED TIME.

Signature of Plan Co-Ordinator	Date
Signature of Parent / Carer	Date
Signature of Young Person	Date

Individual Risk Management Plan EXAMPLE

Individual Risk Management Plan 1 BLANK

ivaille.	DOB.	Date	IVENIEM Date
	Risk reduction measures at triggers)	nd differentiated mea	sures (to respond to
Photo			
Pro social / posi	itive behaviour	Strategies to respor	nd
Anxiety / DIFFICULT behaviours		Strategies to respon	nd
Crisis / DANGEROUS behaviours		Strategies to respon	nd

Individual Risk Management Plan 2 BLANK

DOB

Name

Photo	Risk reduction measures and differentiated measures (to respond to triggers)								
Pro social / posi	tive behaviour	Strategies to respond							
Anxiety / DIFFICULT behaviours		Strategies to respond							
Crisis / DANGEROUS behaviours		Strategies to respond							
Post incident re	covery and debrief measures								

Date

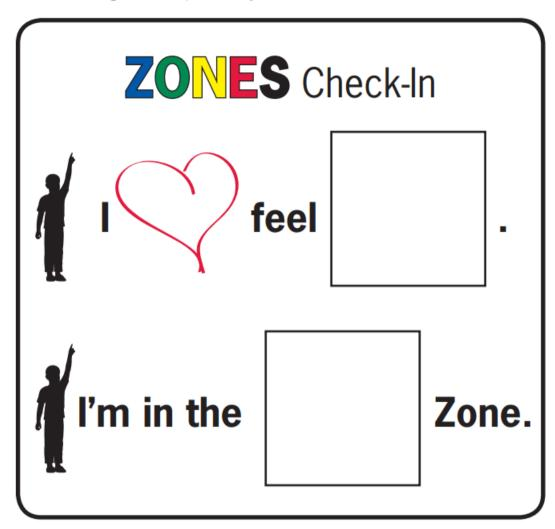
Review Date weeks

Signature of Plan Co-Ordinator	Date
Signature of Parent / Carer	Date
Signature of Young Person	Date


Think sheet

Name and class:
Date:
What happened?
Which of the expectations did I not follow?
What can I do to make it better?
What shall I do next time?

Zones of Regulation Resources



Lazy 8 **Breathing**

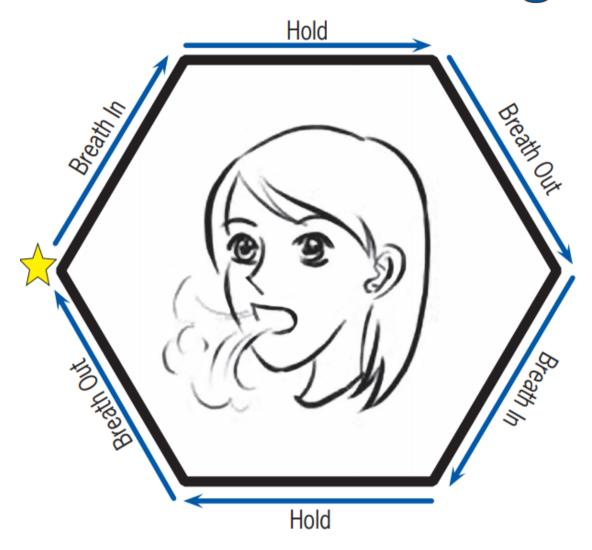


Trace the Lazy 8 with your finger starting at the star and taking a deep breath in.

As you cross over to the other side of the Lazy 8, slowly let your breath out.

Continue breathing around the Lazy 8 until you have a calm body and mind.

The Six Sides of **Breathing**

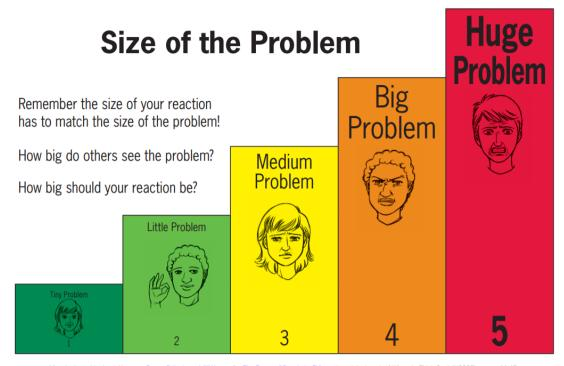


Starting at the yellow star trace with your finger the sides of the hexagon as you take a deep breath in, feeling your shoulders rise as the air fills you. Trace over the next side as you hold your breath for a moment. Slowly breathe out as you trace the third side of the hexagon. Continue tracing around the bottom three sides of the hexagon as you complete another deep breath. Continue The Six Sides of Breathing cycle until you feel calm and relaxed.

Size of the Problem Worksheet Big vs. Little Problems

People see these as Big Problems	5	
	4	
People see these as Medium Prob- lems	3	
	2	
People see these as Little Problems	1	

Adapted for *The Zones of Regulation*™ from the original work of Winner's *Think Social* (2005), pages 44-46, www.socialthinking.com and Buron and Curtis' *The Incredible 5-Point Scale* (2003).



Visual adapted by Leah Kuypers, Donna Brittain and Jill Kuzma for The Zones of Regulation" from the original work of Winner's Think Social! (2005), pages 44-45, www.socialthinking.com, and Buron and Curtis' The Incredible 5-Point Scale (2003), www.5pointscale.com

	_'s Tooll	XOC	
Blue Zone Tools	Green Zone Tools	Yellow Zone Tools	Red Zone Tools

© 2011 Think Social Publishing, Inc. All rights reserved.

Tools for Each of My **ZONES**

When I feel... I can try...

Tired or Sad	Adapted for the Zones of Keg
Calm or Happy	Manon from the original work of bur
Frustrated or Silly	Adapted for The Zones of Regulation from the original work of Buron and Curtis. The Incredible 3-Folint Scale (2003), www.spointscale.com.

© 2011 Think Social Publishing, Inc. All rights reserved. From *The Zones of Regulation™* by Leah M. Kuypers • Available at www.socialthinking.com

Tracking My Tools

	Yes								
	No								
	Yes								
	No								
	Yes								
	No								
	Yes								
	No								
	Yes								
	No								
	Yes								
	No								
	Yes								
	No								
	Yes								
	No								
	Yes								
	No								
	Yes								
	No								